
## **Instruction Sheet** Model LMC, LMC2

# 

Customer Service Dept 2245 Delany Rd Waukegan, IL 60087 Ph: 847/244-1800 • 800/323-4656 Fax: 847/244-1818 • 800/327-1698


### Step 1

Assemble bottim shelf and back panel with 3 screws.



### Step 2

Assemble left and right panel. Insert 2 screws to attach the panels to the bottom shelf.



Step 3 Install casters using 4 screws for each caster.






### Step 4

Assemble the cross brace to left and right side panel with 2 nuts and 2 washers

#### Step 6 insert drawer and keyboard shelf.






Step 5 Install door using four screws.



Step 7 For LMC2 ONLY Place shelf inside on brackets.





Insert shelf holder brackets into tabs at desired height on inside of unit making sure all tabs are at the same height.